


How to Revert to a Previous Version of a Guide

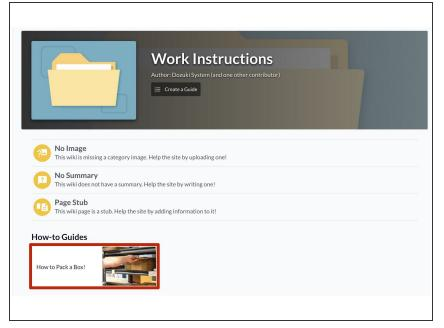
Written By: Dozuki System



INTRODUCTION

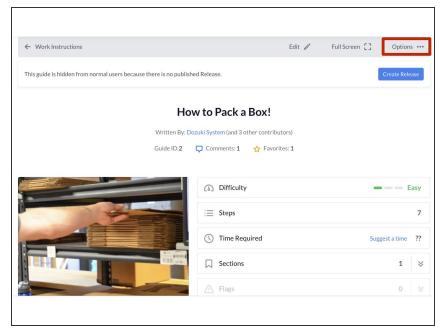
This guide demonstrates how to revert to a previous version of a guide.

Step 1 — How to Revert to a Previous Version of a Guide



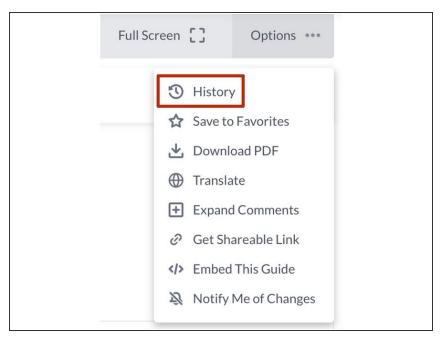
 Navigate to the guide that you want to edit.

Step 2



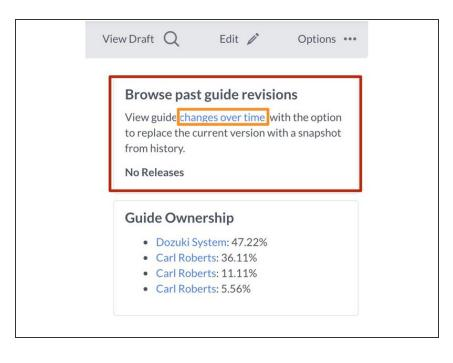
 Click on the **Options** button in the top-right corner of the page.

Step 3



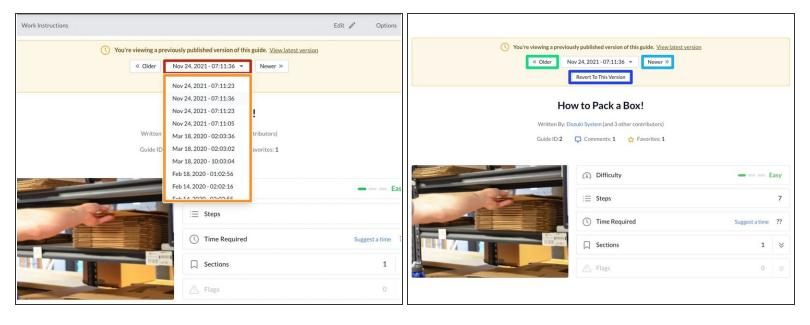
 Select **History** from the drop-down menu.

Step 4



- On the right side of the screen, you will see "Browse past guide revisions."
- Click on changes over time.

Step 5



- Choose a different version by clicking on the version drop-down menu.
 - A list of other versions will be available in the drop-down menu.
- Click on the Older button to cycle through older versions of the guide.
- Click on the Newer button to cycle through older versions of the guide.
- Click on the Revert To This Version button.
 - (i) The guide will revert to the chosen version.