

# How to Make a Wiki Page Private

This guide demonstrates how to make a Wiki page private and only visible to Authors, Admins, and users that have the direct link.

Written By: Dozuki System

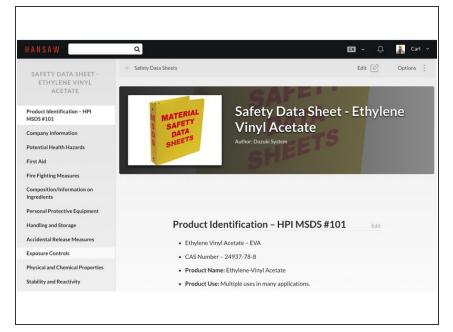


# **INTRODUCTION**

There may be situations when you want to restrict access to a Wiki page. With Dozuki, you can make a wiki page private and only visible to Authors, Admins, and users with the direct link.

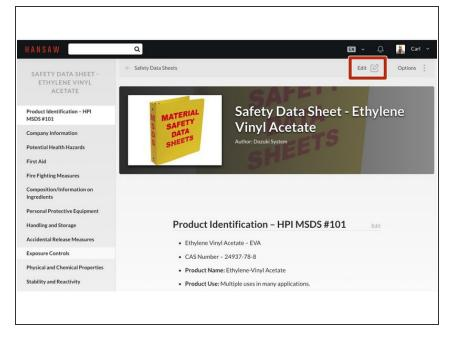
This guide demonstrates how to make a Wiki page private and only visible to Authors, Admins, and users that have the direct link.

# Step 1 — How to Make a Wiki Page Private



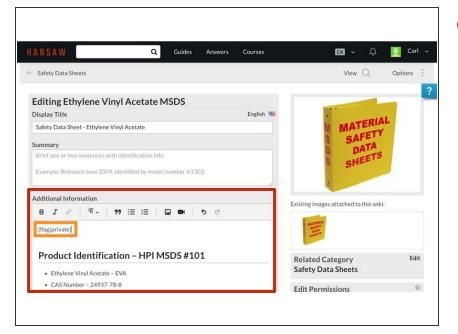
 Navigate to the Wiki page that you want to make private.

#### Step 2



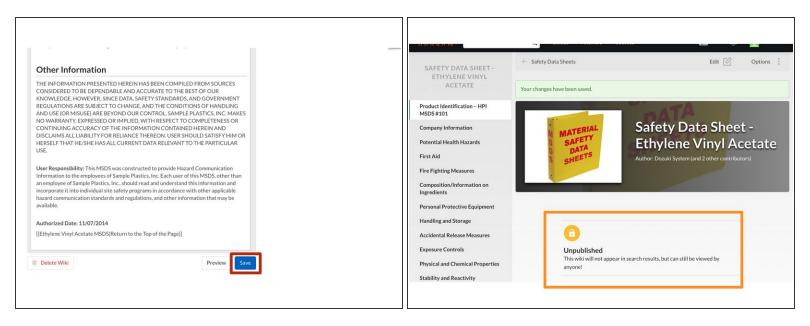
 Click on the **Edit** button in the topright of the page, beneath the site header.

# Step 3



- To make the wiki page private, add the following syntax in the Additional Information section.
  - [flag|private]

### Step 4



- Scroll to the bottom of the page and click Save.
  - After you click **Save**, you are automatically redirected to view the wiki page.
    - You will notice that the Unpublished flag appears above the wiki page content, this
      provides you a visual verification that it is private.