


How to Add Prerequisite Guides

This guide demonstrates how to add prerequisite guides from the same category or multiple categories.

Written By: Dozuki System



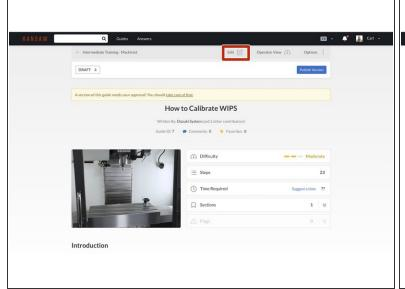
INTRODUCTION

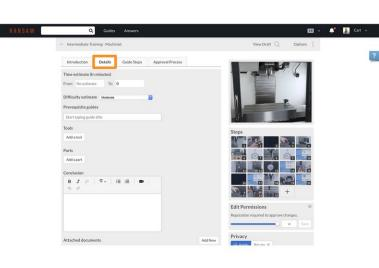
This guide demonstrates how to add Prerequisite Guides.

Reminder

Any changes made to a guide, with the exception of tags and the default language, create a new draft of the guide.

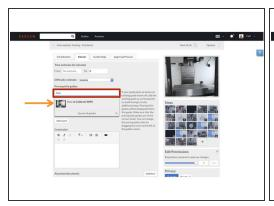
Step 1 — How to Add Prerequisite Guides

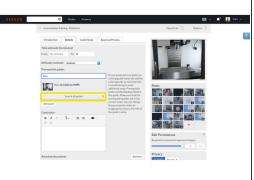


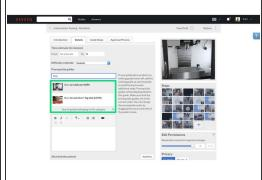


- Click on the Edit button in the upper-right of the page, beneath the site header.
- Click on the **Details** tab.

Step 2







- Click in the Prerequisite guides field to add your prerequisite.
- If the guide to which you are adding a prerequisite is in the same category as your current guide, type the name of the guide and select the guide from the drop-down menu.
- If the guide that you want to add as a prerequisite is not in the same category as your current guide, click Search all guides located at the bottom of the drop-down menu.
 - A list of guides will display in the drop-down menu. When the guide that you want appears, click on it to add the prerequisite guide.